


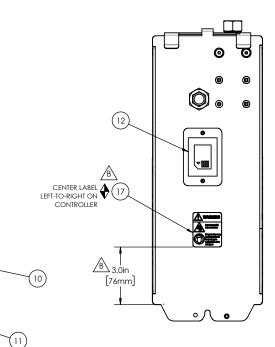
6

- 2) CENTER AND INSTALL BACKUP CARD DECAL ONTO SD CARD COVER PLATE
- 3) FASTEN SD CARD COVER PLATE TO ENCLOSURE 4) ADD REMAINING DECALS TO ENCLOSURE
- 5) ATTACH PLINTH ASSEMBLY TO ENCLOSURE

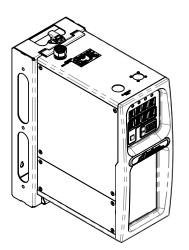
8



	2			1	
COMMENTS	ITEM NO.	PART NUMBER	QTY.	DESCRIPTION]
	1	SEE CHART	1	MAINBOARD ASSEMBLY, AIR, W/TOUCH & IO, W/SOL & REG.	1
	2	27802	1	ENCLOSURE PANEL SIDE COVER	1
	3	29510	1	ACCESS PANEL, PNEUMATIC COMPONENTS	1
	4	29511	1	ACCESS PANEL, CONNECTORS	_
	5	29874	1	MUFFLER, 3/8 NPT, 23 SCFM	F
	6	29522	1	SD CARD COVER PLATE	1
	7	29798	2	SCREW, CAPTIVE FLUSH 4-40, PS10-440-40	1
	8	26363	14	SCREW, FHSC 8-32x5/16, STEEL, BLACK OXIDE	1
	9	28294	1	LABEL, SERIAL NUMBER AND DESCRIPTION	1
	10	28293	1	DECAL, EARTH GROUND]
	11	29309	1	SAFETY LABEL, READ OPERATOR'S MANUAL	
	12	28615	1	DECAL, BACKUP CARD ACCESS	1
	13	27816	1	PLINTH ASSEMBLY, WALL MOUNT	1
NOT SHOWN; TO SHIP LOOSE WITH ASSEMBLY	14	27348	1	I/O WIRING ADAPTER ASSEMBLY]
NOT SHOWN; TO SHIP LOOSE WITH ASSEMBLY	15	28292	1	CABLE, USB 2.0, MALE A TO B, 3M	E
NOT SHOWN	16	29339	2	MAC ADDRESS	1
	17	31632	1	WARNING LABEL, SOUND, INTERMITTENT, iAC4E	1
					1

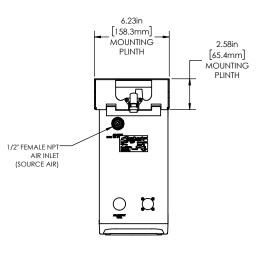


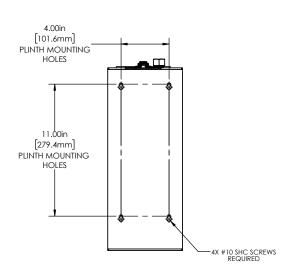
REAR VIEW: PLINTH NOT SHOWN FOR CLARITY

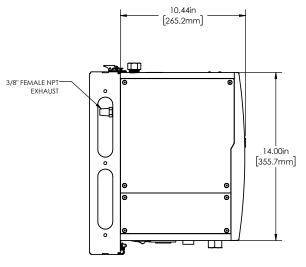


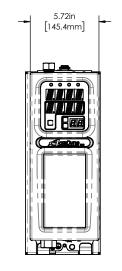
D

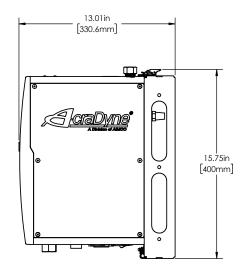
С











1/2" FEMALE NPT AIR OUTLET (TOOL AIR)

AIMCO	DOCUMENT CONTROL PRINTED COPIES OF THIS DOCUMENT ARE CONSIDERED TO BE UNCONTROLLED DOCUMENTS INCLIDERS ARE RESPONSIBLE FOR VERIFYING THE CURRENT REVISION LEVEL WITH PURCHASING OR REVISION OF PRIOR TO USE OR FABRICATION. THE CONTROLLED VERSION OF THIS DOCUMENT IS ELECTRONICALLY MAINTAINED.				UNLESS OTHERWISE SPECIFIED, DIMENSIONS ARE IN INCHES DIMENSIONS AND TOLERANCING PER ANSI Y14.5 SURFACE ROUGHNESS PER ANSI Y14.36		CONTROLLER ASSEMBLY, UCHSCREEN & I/O, W/SO REGULATOR	
AINGU	PROPRIETARY AND CONFIDENTIAL THIS DRAWING CONTAINS INFORMATION STRICTLY CONFIDENTIAL TO ACRADYNE/AIMCO. IN THE ABSENCE				BLOCK TOLERANCING PER DECIMAL: .X = ±.030 .XX = ±.010 .XXX = ±.005 .XXXX = ±.0005 ANGLE = ±0°30'		iAC CONTROLLER	
	OF EXPRESSED WRITTEN PERMISSION, ACRADYNE/AIMCO HAS LOANED THIS COPY WITH THE MUTUAL UNDERSTANDING THAT (A) IT WILL NOT BE USED FOR ANY PURPOSE OTHER THAN FOR THAT IN WHICH IT WAS PROVIDED. (B) THE DATA				REMOVE BURRS AND SHARP EDGES: R.015 MAX MACHINE SURFACE FINISH: 125 RMS OR BETTER	SIZE		REVISION
10000 SE PINE STREET PORTLAND, OREGON 97216	CONTAINED HEREIN WICH IT WAS ENCOUDED, (b) THE DATA CONTAINED HEREIN WILL NOT BE DISCLOSED TO OTHERS, (C) IT WILL NOT BE REPRODUCED, AND (D) IT WILL BE RETURNED	REVISION REVISION LEVEL RELEASE DATE	DESCRIPTION OF CHANGES MADE TO PART	ECN # AUTHOR/ APPROVA	DRAWINGS AND TECHNICAL DOCUMENTS CONTROLLED BY:	ש	iAC4ESRGV_	В
503.254.6600	TO ACRADYNE/AIMCO IMMEDIATELY UPON DEMAND.		REVISION BLOCK		ACRADYNE MECHANICAL ENGINEERING	SCALE 1:4	DO NOT SCALE DRAWING	SHEET 2 OF 2
5	1	4	3	1	2		1	

