

6


INSTALL SIDE COVER AND ACCESS PANELS TO ENCLOSURE ASSEMBLY.
CENTER AND INSTALL BACKUP CARD DECAL ONTO SD CARD COVER PLATE

3) FASTEN SD CARD COVER PLATE TO ENCLOSURE

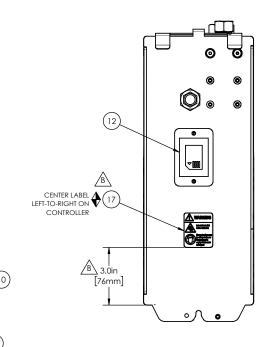
4) ADD REMAINING DECALS TO ENCLOSURE

5) ATTACH PLINTH ASSEMBLY TO ENCLOSURE

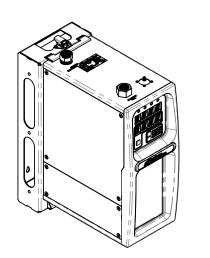
8



COMMENTS ITEN	M NO. 1 2 3	PART NUMBER SEE CHART 27802	1	DESCRIPTION MAINBOARD ASSEMBLY, AIR, W/TOUCH & IO, W/SOL & REG, TOP EXIT]
	2			MAINBOARD ASSEMBLY, AIR, W/TOUCH & IO, W/SOL & REG, TOP EXIT	1
	-	27802			
	3		1	ENCLOSURE PANEL SIDE COVER	1
		29510	1	ACCESS PANEL, PNEUMATIC COMPONENTS	1
	4	29511	1	ACCESS PANEL, CONNECTORS	1
	5	29874	1	MUFFLER, 3/8 NPT, 23 SCFM	F
	6	29522	1	SD CARD COVER PLATE	
	7	29798	2	SCREW, CAPTIVE FLUSH 4-40, PS10-440-40	1
	8	26363	14	SCREW, FHSC 8-32x5/16, STEEL, BLACK OXIDE	1
	9	28294	1	LABEL, SERIAL NUMBER AND DESCRIPTION	
	10	28293	1	DECAL, EARTH GROUND	
	11	29309	1	SAFETY LABEL, READ OPERATOR'S MANUAL	
	12	28615	1	DECAL, BACKUP CARD ACCESS	1
	13	27816	1	PLINTH ASSEMBLY, WALL MOUNT	1
NOT SHOWN; TO SHIP LOOSE WITH ASSEMBLY	14	27348	1	I/O WIRING ADAPTER ASSEMBLY]
NOT SHOWN; TO SHIP LOOSE WITH ASSEMBLY	15	28292	1	CABLE, USB 2.0, MALE A TO B, 3M] E
NOT SHOWN	16	29339	2	MAC ADDRESS	1
	17	31632	1	WARNING LABEL, SOUND, INTERMITTENT, iAC4E	1



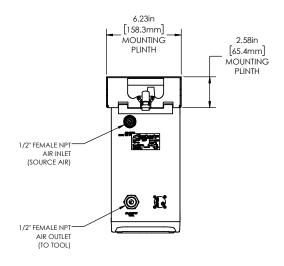
REAR VIEW: PLINTH NOT SHOWN FOR CLARITY

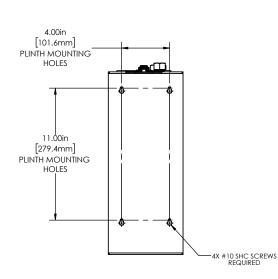


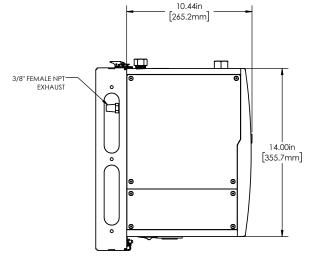
D

С

8







6

